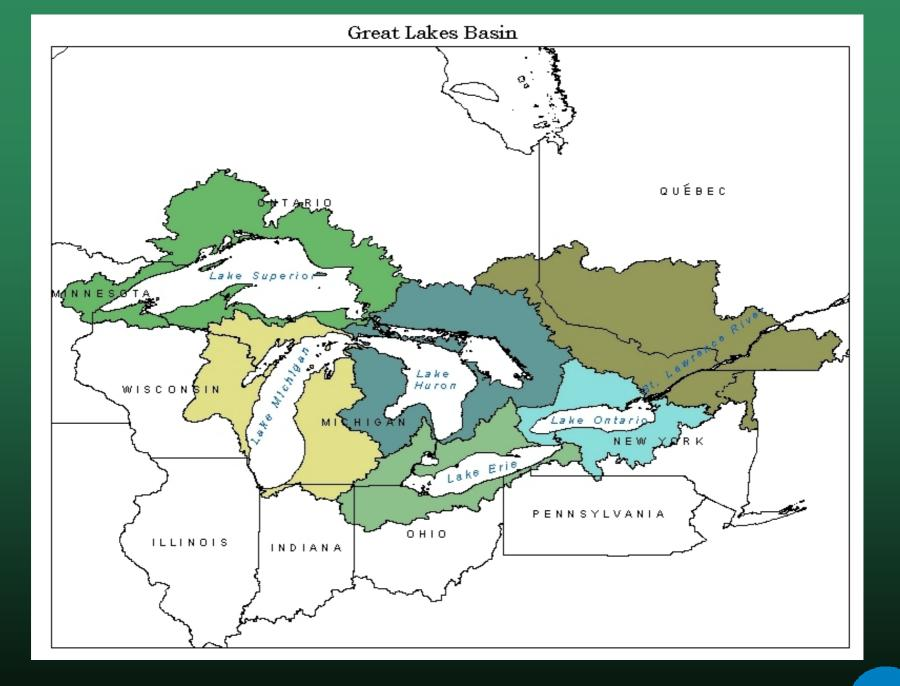
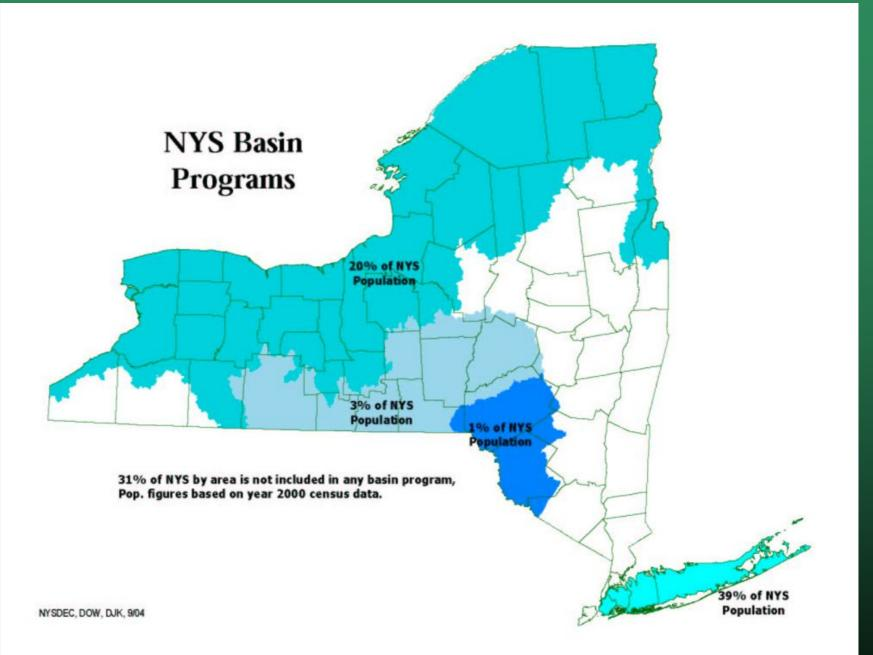
#### Great Lakes – St. Lawrence River Basin Water Resources Compact

and the

#### Susquehanna River Basin Compact







- NY ECL §21-1001 - signed 3-4-08
- Implements the Agreement among 8 States & 2 Provinces
- Provisions phased into effect beginning Dec 8, 2008
- Overall goal is to conserve Basin water by controlling the largest withdrawals



#### Key Provisions:

- Builds upon ECL §15-1501 and §15-1601
- Bans new & increased diversions out
- Establishes goals & objectives for water conservation & efficient use
- Establishes resource-based decision making standards

Authorizes regional & state enforcement

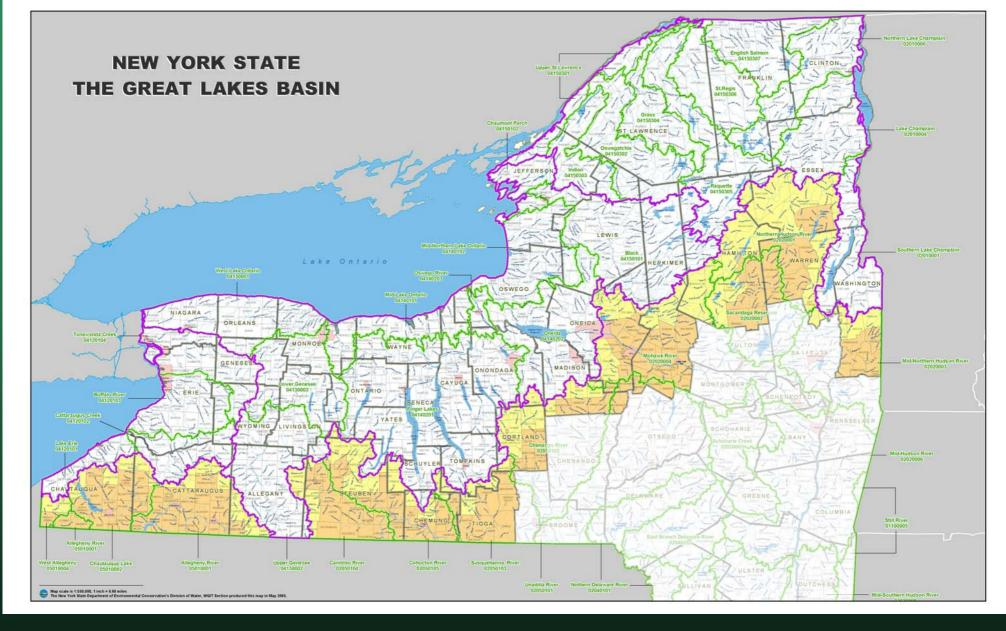


- Key Provisions (con't):
  - Registration >100,000 gpd/30-day avg
  - States to manage/regulate new & increased withdrawals and consumptive uses >100,000 gpd (90-day avg)
  - Limited exceptions to diversion ban
  - Regional review of exceptions based on additional standard
  - -P & N > 5 mgd C.U. /90-day avg



- <u>Decision-making Standard:</u>
  - Reasonable use for amount taken
  - Return all un-consumed water
  - Prevent significant I & C impacts
  - Environmentally sound & economically feasible conservation
  - Compliance with all other requirements







#### Compact Signed 12-24-1970

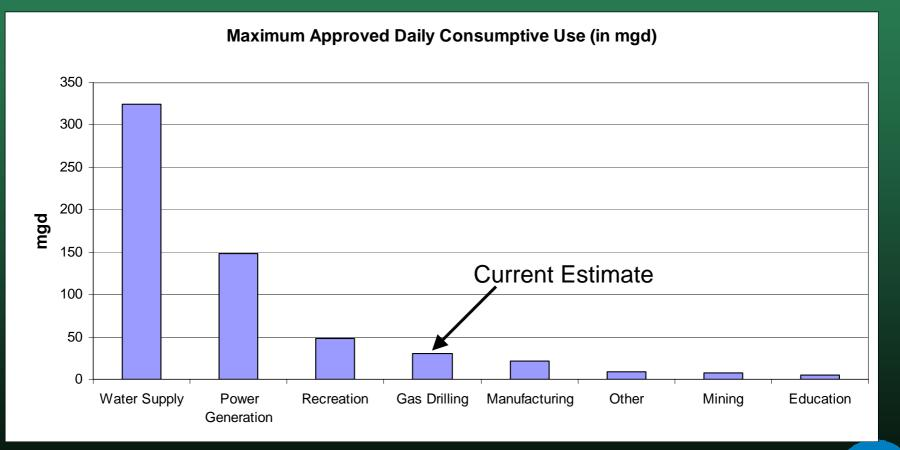


SRBC Mission Planning, Management, Allocation, Conservation, Development, Utilization of Basin Water Resources

72% of Susquehanna Basin Is Underlain by Marcellus Shale Formation



#### Maximum Approved Daily Consumptive Use



Standard Regulatory Authorities

- Groundwater and Surface Water Withdrawals
  - 100,000 gpd (30 day average)
- Consumptive Use
  - 20,000 gpd (30 day average)
- Diversions



Withdrawal Authorities Re: Natural Gas

 Any Amount of Water Withdrawal Is Regulated, By Executive Director Determination Effective October 15, 2008.

Consumptive Use Process Re: Natural Gas

 Approval by Rule Process Activated June 2008 and Later Amended on Drill-Pad Basis and to Expand Beyond Public Water Supplies.



# **Comparison of Water Basins**

Water Basin	Registration	Permit	<b>Regional Consultation</b>
Statewide	None: Only report withdrawals > 100,000 gpd	New or additional sources of potable water supply	SEQR
Great Lakes-St. Lawrence River	All > 100,000 gpd 30-day avg	New or additional sources of potable water supply Other??	Any new/increased > 5 mgd/90 day avg reviewed by Commission, etc. Diversions out banned
Susquehanna River	All>10,000 gpd	100,000 gpd/30 day SH2O/ GH2O & 20,000 gpd/30 Consumptive Use & All Natl Gas	All permit dockets are approved by the Commission – including diversions